TAMU-College Station Student Course Evaluation (End-of-Term) In Progress

🛱 Summer 2023 - College Station / Student Course Evaluation (End of Term) / Anonymous Survey

Course Assignments: 1745 / Survey Participants: 34568

Schedule: 5/12/2023 to 8/20/2023

Results Available: 8/26/2023



This survey is ending on Sunday, August 20, 2023, at 11:59pm.

Institution: TAMU

College: Arts & Sciences

Department: CS-Economics

Course Section: ECON 410 200 MACROECONOMIC THEORY

Course Section Director: ANA

II Survey Overview: Course Section Results Aggregate



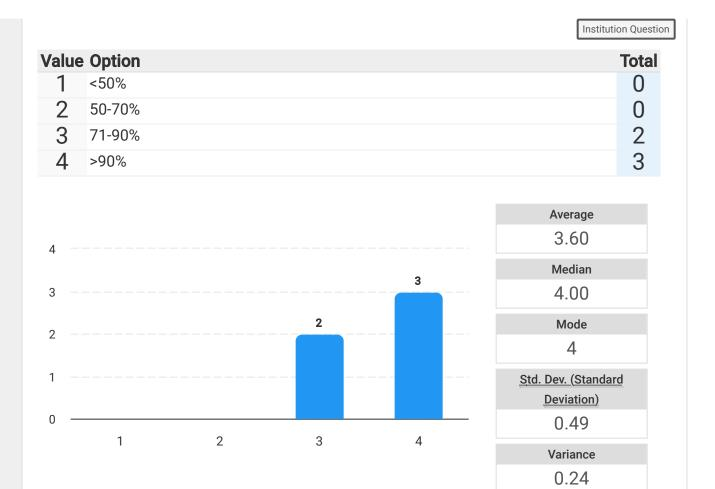
In Survey Data: Course Section Results Aggregate

TAMU Student Course Evaluation



Begin this course evaluation by reflecting on your own level of engagement and participation in the course. What portion of the class preparation activities (e.g., readings, online modules, videos) and assignments did you complete?

(Multi-Choice, Single Answer)



Based on what the instructor(s) communicated, and the information provided in the course syllabus, I understood what was expected of me.

(Multi-Choice, Single Answer)

| Value Option | | Total |
|--------------|---|-------|
| 1 | No, I did not understand what was expected of me. | 0 |
| 2 | I partially understood what was expected of me. | 1 |
| 3 | Yes, I understood what was expected of me. | 4 |

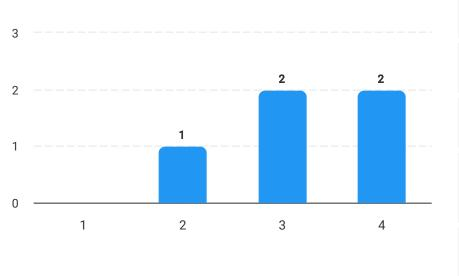


This course helped me learn concepts or skills as stated in course objectives/outcomes.

(Multi-Choice, Single Answer)

Institution Question

| Value Option | | Total |
|--------------|---|--------------|
| 1 | This course did not help me learn the concepts or skills. | 0 |
| 2 | This course only slightly helped me learn the concepts or skills. | 1 |
| 3 | This course moderately helped me learn the concepts or skills. | 2 |
| 4 | This course definitely helped me learn the concepts or skills. | 2 |

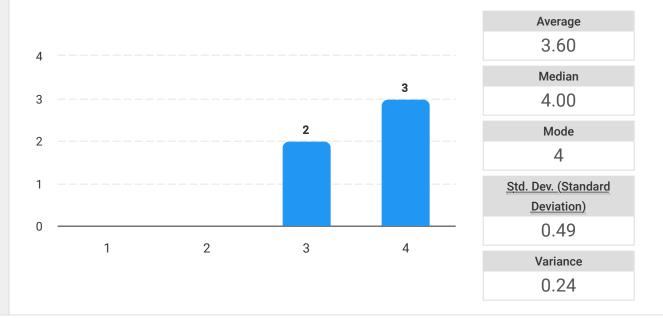


| Average |
|--------------------------------|
| 3.20 |
| Median |
| 3.00 |
| Mode |
| 4,3 |
| Std. Dev. (Standard Deviation) |
| 0.75 |
| Variance |
| |
| 0.56 |

In this course, I engaged in critical thinking and/or problem solving.

(Multi-Choice, Single Answer)

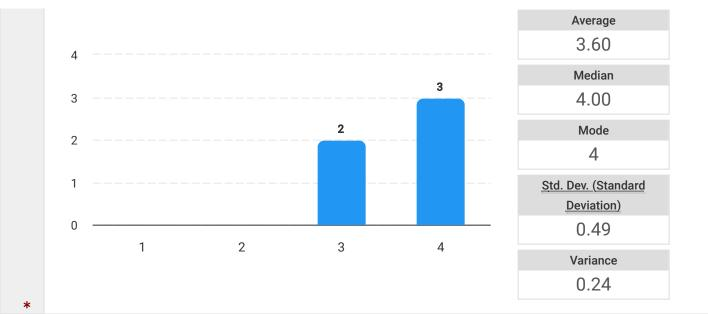
| Value Option | | Total |
|--------------|------------|-------|
| 1 | Never | 0 |
| 2 | Seldom | 0 |
| 3 | Often | 2 |
| 4 | Frequently | 3 |

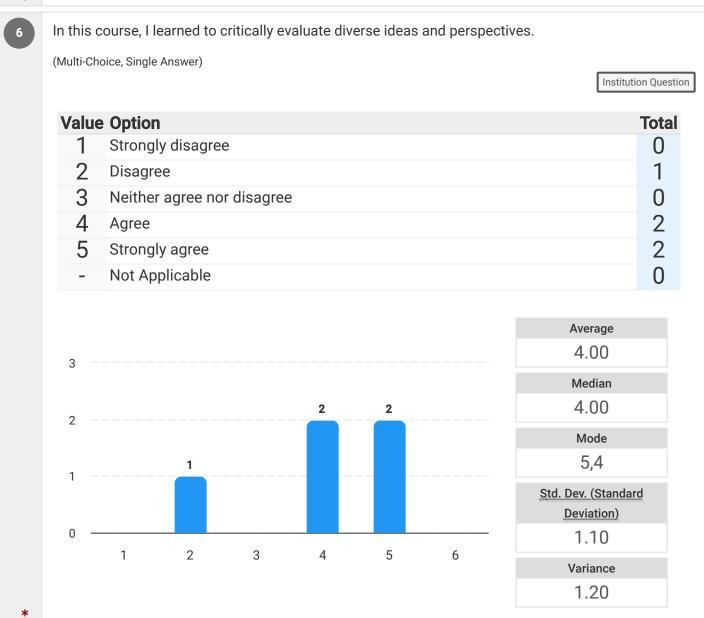


Please rate the organization of this course.

(Multi-Choice, Single Answer)

| Value Option | | Total |
|--------------|----------------------|-------|
| 1 | Not at all organized | 0 |
| 2 | Slightly organized | 0 |
| 3 | Moderately organized | 2 |
| 4 | Very well organized | 3 |



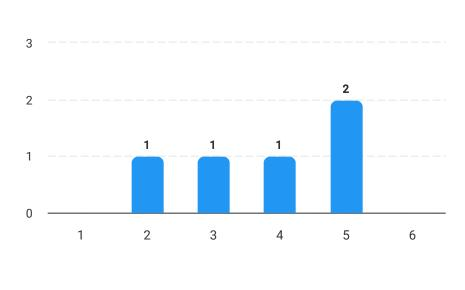


Feedback in this course helped me learn. *Please note, feedback can be either informal* (e.g., in class discussion, chat boards, think-pair-share, office hour discussions, help sessions) or **formal** (e.g., written or clinical assessments, review of exams, peer reviews, clicker questions).

(Multi-Choice, Single Answer)

Institution Question

| Value | e Option | Total |
|-------|--|-------|
| 1 | No feedback was provided. | 0 |
| 2 | Feedback provided was not at all helpful. | 1 |
| 3 | Feedback provided was only slightly helpful. | 1 |
| 4 | Feedback provided was moderately helpful. | 1 |
| 5 | Feedback provided was very helpful. | 2 |
| 6 | Feedback provided was extremely helpful. | 0 |



| Average |
|---------------------|
| 3.80 |
| |
| Median |
| 4.00 |
| |
| Mode |
| 5 |
| _ |
| Std. Dev. (Standard |
| Deviation) |
| 1.17 |
| |
| Variance |
| 1.36 |
| |

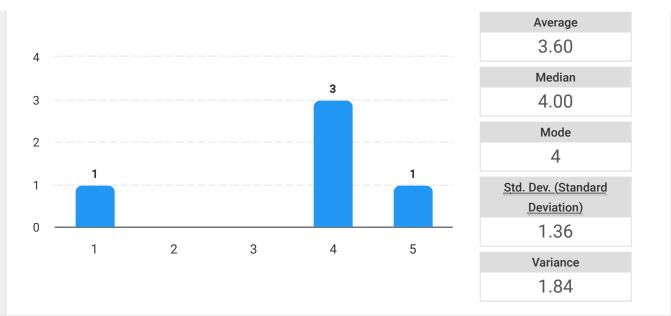
The instructor fostered an effective learning environment.

(Instructor Multi-Choice)

Institution Question

Geumbi, Park Instructor

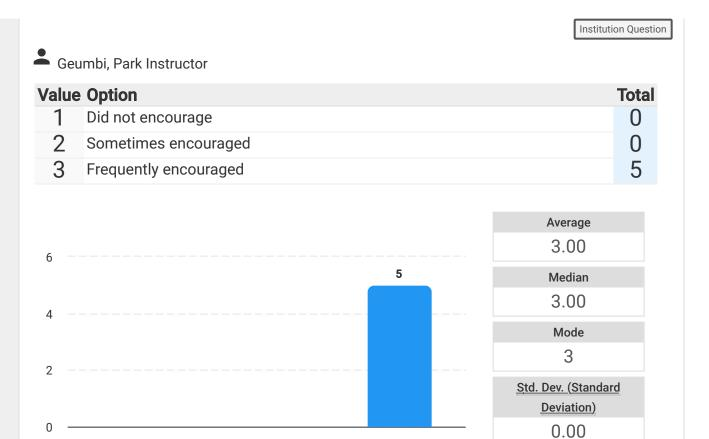
| Value | Value Option | |
|-------|----------------------------|---|
| 1 | Strongly disagree | 1 |
| 2 | Disagree | 0 |
| 3 | Neither agree nor disagree | 0 |
| 4 | Agree | 3 |
| 5 | Strongly agree | 1 |



The instructor's teaching methods contributed to my learning. (Instructor Multi-Choice) Institution Question Geumbi, Park Instructor **Value Option Total** Did not contribute 0 23 Contributed a little Contributed a lot Average 2.60 Median 3 3.00 2 Mode 3 Std. Dev. (Standard Deviation) 0.49 1 2 3 Variance 0.24

The instructor encouraged students to take responsibility for their own learning.

(Instructor Multi-Choice)



11 Is this course required?

(Multi-Choice, Single Answer)

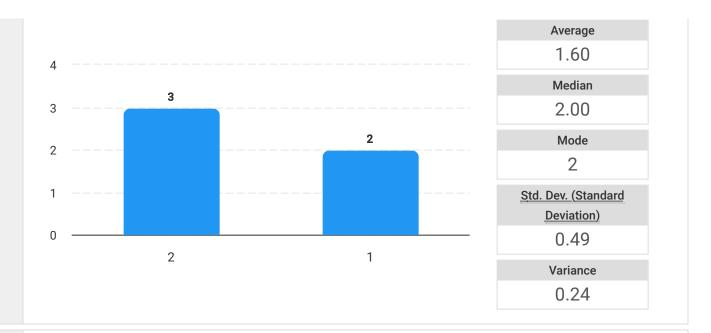
1

Institution Question

Variance 0.00

| Value Option | | Total |
|--------------|-----|-------|
| 2 | Yes | 3 |
| 1 | No | 2 |

2



Expected Grade in this Course

(Multi-Choice, Single Answer)

| Value | Option | Total |
|-------|--------|-------|
| 1 | A | 1 |
| 2 | В | 2 |
| 3 | C | 1 |
| 4 | D | 1 |
| 5 | F | 0 |
| 6 | I | 0 |
| 7 | S | 0 |
| 8 | U | 0 |

